SS13HE, NRVBSS13HE Series

Table 1. ABSOLUTE MAXIMUM RATINGS Values are at $T_A = 25^{\circ}C$ unless otherwise noted.

		Value			
Symbol	Parameter	SS13HE	SS14HE, SASS14HE	SS16HE	Unit
V_{RRM}	Maximum Repetitive Peak Reverse Voltage	30	40	60	V
V_R	Reverse Voltage	30	40	60	V
I _{F(AV)}	Maximum Average Forward Rectified Current		1		Α
I _{FSM}	Peak Forward Surge Current: 8.3 ms Single Half Sine-Wave Superimposed on Rated Load		25		Α
TJ	Operating Junction Temperature Range		-55 to +150		°C
T _{STG}	Storage Temperature Range	-55 to +150		°C	

Stresses exceeding those listed in the Maximum Ratings table may damage the device. If any of these limits are exceeded, device functionality should not be assumed, damage may occur and reliability may be affected.

Table 2. THERMAL CHARACTERISTICS (Note 1) Values are at $T_A = 25^{\circ}C$ unless otherwise noted.

Symbol	Parameter	Value	Unit
$\Psi_{\sf JL}$	Junction-to-Lead Thermal Resistance Thermocouple Soldered to Cathode	21	°C/W
$R_{\theta JA}$	Junction-to-Ambient Thermal Resistance (Note 1)	199	°C/W

^{1.} Per JESD51-3 Recommended Thermal Test Board. Device mounted on FR-4 PCB, board size = 76.2 mm x 114.3 mm

Table 3. ELECTRICAL CHARACTERISTICS Values are at $T_A = 25$ °C unless otherwise noted.

Symbol	Parameter	Parameter Conditions			Тур	Max	Unit
V _F	Instantaneous Forward Voltage (Note 2)	I _F = 0.5 A, T _J = 25°C	SS13HE,		0.41		V
		I _F = 0.5 A, T _J = 125°C	SS14HE, SASS14HE		0.31		
		I _F = 1.0 A, T _J = 25°C			0.46	0.55	
		I _F = 1.0 A, T _J = 125°C			0.40	0.50	
		$I_F = 0.5 \text{ A}, T_J = 25^{\circ}\text{C}$	SS16HE		0.51		
		I _F = 0.5 A, T _J = 125°C			0.45		
		I _F = 1.0 A, T _J = 25°C			0.61	0.68	
		I _F = 1.0 A, T _J = 125°C			0.54	0.60	
I _R	Reverse Current at Rated V _R	T _J = 25°C	SS13HE, SS14HE,		5.0	50	μΑ
		T _J = 125°C	SASS14HE, SASS14HE		3.0	10	mA
		T _J = 25°C	SS16HE		2.0	50	μΑ
		T _J = 125°C			1.5	10	mA
T _{rr}	Reverse Recovery Time	$I_F = 0.5 \text{ A}, I_R = 1.0 \text{ A},$ $I_{rr} = 0.25 \text{ A}$	SS13HE, SS14HE, SASS14HE		5.6		ns
			SS16HE		8.3		
СЛ	Junction Capacitance	V _R = 4.0 V, f = 1 MHz	SS13HE, SS14HE, SASS14HE		55		pF
			SS16HE		43		

Product parametric performance is indicated in the Electrical Characteristics for the listed test conditions, unless otherwise noted. Product performance may not be indicated by the Electrical Characteristics if operated under different conditions. 2. Pulse test with PW = 300 μ s, 1% duty cycle

SS13HE, NRVBSS13HE Series

TYPICAL PERFORMANCE CHARACTERISTICS

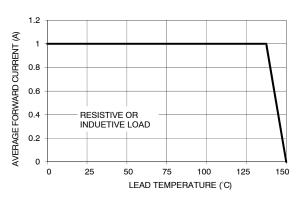


Figure 1. Forward Current Derating Curve

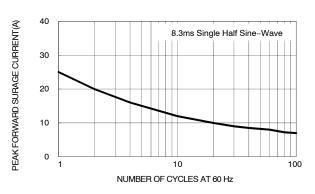


Figure 2. Maximum Non-Repetitive Forward Surge Current

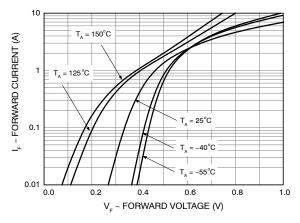


Figure 3. Typical Forward Characteristics – SS13HE / SS14HE

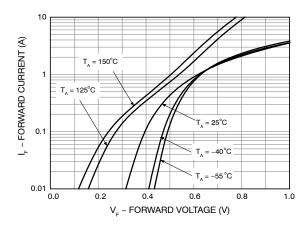


Figure 4. Typical Forward Characteristics – SS16HE

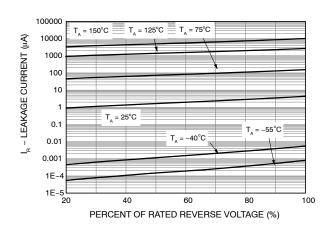


Figure 5. Typical Reverse Characteristics – SS13HE / SS14HE

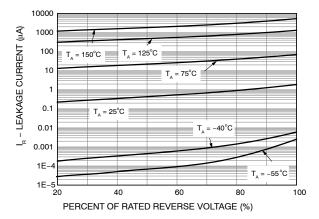


Figure 6. Typical Reverse Characteristics – SS16HE

SS13HE, NRVBSS13HE Series

TYPICAL PERFORMANCE CHARACTERISTICS

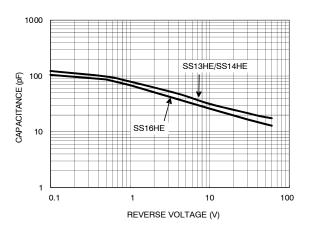
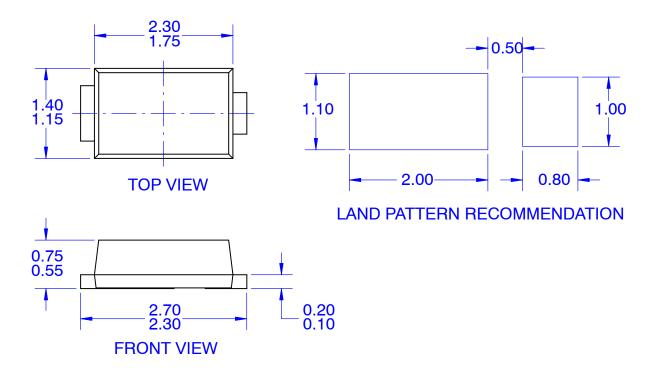


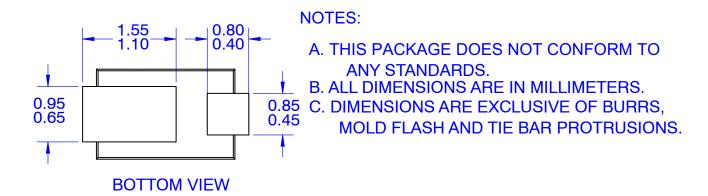
Figure 7. Typical Junction Capacitance



SOD-323EP CASE 477AD ISSUE O

DATE 31 AUG 2016





DOCUMENT NUMBER:	98AON13727G	Electronic versions are uncontrolled except when accessed directly from the Document Reposit Printed versions are uncontrolled except when stamped "CONTROLLED COPY" in red.		
DESCRIPTION:	SOD-323EP		PAGE 1 OF 1	

ON Semiconductor and are trademarks of Semiconductor Components Industries, LLC dba ON Semiconductor or its subsidiaries in the United States and/or other countries. ON Semiconductor reserves the right to make changes without further notice to any products herein. ON Semiconductor makes no warranty, representation or guarantee regarding the suitability of its products for any particular purpose, nor does ON Semiconductor assume any liability arising out of the application or use of any product or circuit, and specifically disclaims any and all liability, including without limitation special, consequential or incidental damages. ON Semiconductor does not convey any license under its patent rights nor the rights of others.

onsemi, ONSEMI, and other names, marks, and brands are registered and/or common law trademarks of Semiconductor Components Industries, LLC dba "onsemi" or its affiliates and/or subsidiaries in the United States and/or other countries. onsemi owns the rights to a number of patents, trademarks, copyrights, trade secrets, and other intellectual property. A listing of onsemi's product/patent coverage may be accessed at www.onsemi.com/site/pdf/Patent-Marking.pdf. Onsemi reserves the right to make changes at any time to any products or information herein, without notice. The information herein is provided "as-is" and onsemi makes no warranty, representation or guarantee regarding the accuracy of the information, product features, availability, functionality, or suitability of its products for any particular purpose, nor does onsemi assume any liability arising out of the application or use of any product or circuit, and specifically disclaims any and all liability, including without limitation special, consequential or incidental damages. Buyer is responsible for its products and applications using onsemi products, including compliance with all laws, regulations and safety requirements or standards, regardless of any support or applications provided by onsemi. "Typical" parameters which may be provided in onsemi data sheets and/or specifications can and do vary in different applications and actual performance may vary over time. All operating parameters, including "Typicals" must be validated for each customer application by customer's technical experts. onsemi does not convey any license under any of its intellectual property rights nor the rights of others. onsemi products are not designed, intended, or authorized for use as a critical component in life support systems or any EDA class 3 medical devices or medical devices with a same or similar classification in a foreign jurisdiction or any devices intended for implantation in the human body. Should Buyer pu

PUBLICATION ORDERING INFORMATION

LITERATURE FULFILLMENT: Email Requests to: orderlit@onsemi.com

onsemi Website: www.onsemi.com

TECHNICAL SUPPORT North American Technical Support: Voice Mail: 1 800-282-9855 Toll Free USA/Canada Phone: 011 421 33 790 2910

Europe, Middle East and Africa Technical Support:

Phone: 00421 33 790 2910

For additional information, please contact your local Sales Representative

Mouser Electronics

Authorized Distributor

Click to View Pricing, Inventory, Delivery & Lifecycle Information:

onsemi:

SS13HE SS14HE SS16HE NRVBSS13HE NRVBSS14HE NRVBSS16HE