Specifications

ABSOLUTE MAXIMUM RATINGS (T_A = 25°C unless otherwise noted)

		Value								
Symbol	Parameter	SS12	SS13	SS14	SS15	SS16	SS18	SS19	S100	Unit
V _{RRM}	Peak Repetitive Reverse Voltage	20	30	40	50	60	80	90	100	V
I _{F(AV)}	Maximum Average Forward Current: 0.375-inch Lead Length at $T_A = 75^{\circ}C$	1.0								A
I _{FSM}	Non-Repetitive Peak Forward Surge Current: 8.3 ms Single Half-Sine Wave	40							A	
TJ	Operating Junction Temperature	-65 to +125						°C		
T _{STG}	Storage Temperature Range	-65 to +150						°C		

Stresses exceeding those listed in the Maximum Ratings table may damage the device. If any of these limits are exceeded, device functionality should not be assumed, damage may occur and reliability may be affected.

THERMAL CHARACTERISTICS (T_A = 25° C unless otherwise noted)

Symbol	Characteristic	Value	Unit
PD	Power Dissipation	1.1	W
$R_{\theta JA}$	Thermal Resistance, Junction-to-Ambient (Note 1)	88	°C/W

1. Device mounted on FE-4 PCB 0.013 mm.

ELECTRICAL CHARACTERISTICS (T_A = 25°C unless otherwise noted)

			Value								
Symbol	Parameter	Conditions	SS12	SS13	SS14	SS15	SS16	SS18	SS19	S100	Unit
V _F	Maximum Forward Voltage	l _F = 1.0 A	500			700		850			mV
I _R	Maximum Reverse	$T_A = 25^{\circ}C$	0.2							mA	
	Current at Rated V _R	$T_A = 100^{\circ}C$	10								

Product parametric performance is indicated in the Electrical Characteristics for the listed test conditions, unless otherwise noted. Product performance may not be indicated by the Electrical Characteristics if operated under different conditions.

TYPICAL PERFORMANCE CHARACTERISTICS

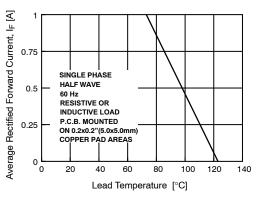


Figure 1. Forward Current Derating Curve

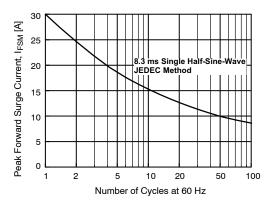


Figure 3. Non-Repetitive Surge Current

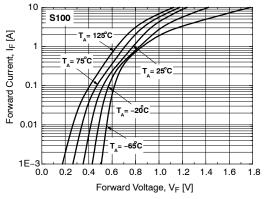


Figure 5. Low–Current Forward Voltage Characteristics

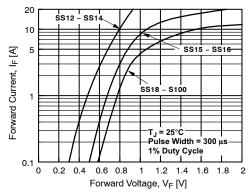


Figure 2. Forward Voltage Characteristics

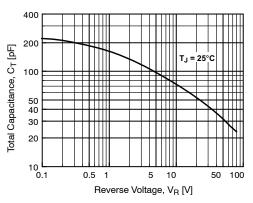


Figure 4. Total Capacitance



SMA CASE 403AE ISSUE O DATE 31 AUG 2016 5.60 \oplus 0.13 (M) В С В Α B 4.80 2.65 2.95 1.65 1.75 ́Β` 2.50 1.20 4.30 4.75 ΈB A 4.00 LAND PATTERN RECOMMENDATION **TOP VIEW** 2.50 MAX 2.20 NOTES: 1.90 A. EXCEPT WHERE NOTED, CONFORMS TO JEDEC DO214 VARIATION AC. 0.30 ∕B` DOES NOT COMPLY JEDEC STANDARD 0.203 Β 0.05 VALUE. 0.050 С C. ALL DIMENSIONS ARE IN MILLIMETERS. 2.05 D. DIMENSIONS ARE EXCLUSIVE OF **⊕**|0.13 (M) С В Α 1.95 BURRS, MOLD FLASH AND TIE BAR PROTRUSIONS. SIDE VIEW Ε. DIMENSIONS AND TOLERANCE AS PER ASME Y14.5-2009. E. LAND PATTERN STD. DIOM5025X231M **8**° 0 R0.15 4X GAGE PLANE 0.45 0.41 0.15 1.52 **8** ° 0.75 **0** ° **DETAIL A** SCALE 20:1 Electronic versions are uncontrolled except when accessed directly from the Document Repository. DOCUMENT NUMBER: 98AON13440G Printed versions are uncontrolled except when stamped "CONTROLLED COPY" in red. PAGE 1 OF 1 **DESCRIPTION:** SMA

ON Semiconductor and unarks of Semiconductor Components Industries, LLC dba ON Semiconductor or its subsidiaries in the United States and/or other countries. ON Semiconductor reserves the right to make changes without further notice to any products herein. ON Semiconductor makes no warranty, representation or guarantee regarding the suitability of its products for any particular purpose, nor does ON Semiconductor assume any liability arising out of the application or use of any product or circuit, and specifically disclaims any and all liability, including without limitation special, consequential or incidental damages. ON Semiconductor does not convey any license under its patent rights or the rights of others.

onsemi, ONSEMI, and other names, marks, and brands are registered and/or common law trademarks of Semiconductor Components Industries, LLC dba "onsemi" or its affiliates and/or subsidiaries in the United States and/or other countries. onsemi owns the rights to a number of patents, trademarks, copyrights, trade secrets, and other intellectual property. A listing of onsemi's product/patent coverage may be accessed at www.onsemi.com/site/pdf/Patent-Marking.pdf. onsemi reserves the right to make changes at any time to any products or information herein, without notice. The information herein is provided "as-is" and onsemi makes no warranty, representation or guarantee regarding the accuracy of the information, product features, availability, functionality, or suitability of its products for any particular purpose, nor does **onsemi** assume any liability arising out of the application or use of any product or circuit, and specifically disclaims any and all liability, including without limitation special, consequential or incidental damages. Buyer is responsible for its products and applications using **onsemi** products, including compliance with all laws, regulations and safety requirements or standards, regardless of any support or applications information provided by **onsemi**. "Typical" parameters which may be provided in **onsemi** data sheets and/or specifications can and do vary in different applications and calcular performance may vary over time. All operating parameters, including "Typicals" must be validated for each customer application by customer's technical experts. **onsemi** does not convey any license under any of its intellectual property rights nor the rights of others. **onsemi** products are not designed, intended, or authorized for use as a critical component in life support systems or any FDA Class 3 medical devices or medical devices with a same or similar classification in a foreign jurisdiction or any devices intended for implantation in the human body. Should Buyer purchase or use **onsemi** products for any such unintended or unauthorized application, Buyer shall indemnify and hold **onsemi** and its officers, employees, subsidiaries, affiliates, and distributors harmless against all claims, costs, damages, and expenses, and reasonable attorney fees arising out of, directly or indirectly, any claim of personal injury or death associated with such unintended or unauthorized use, even if such claim alleges that **onsemi** was negligent regarding the design or manufacture of the part. **onsemi** is an Equal Opportunity/Affirmative Action Employer. This literature is subject to all applicable copyright laws and is not for resale in any manner.

PUBLICATION ORDERING INFORMATION

LITERATURE FULFILLMENT:

TECHNICAL SUPPORT

onsemi Website: www.onsemi.com

Email Requests to: orderlit@onsemi.com

North American Technical Support: Voice Mail: 1 800-282-9855 Toll Free USA/Canada Phone: 011 421 33 790 2910

Europe, Middle East and Africa Technical Support: Phone: 00421 33 790 2910 For additional information, please contact your local Sales Representative

Mouser Electronics

Authorized Distributor

Click to View Pricing, Inventory, Delivery & Lifecycle Information:

onsemi:

<u>S100 SS12 SS13 SS14 SS15 SS18 SS19</u>